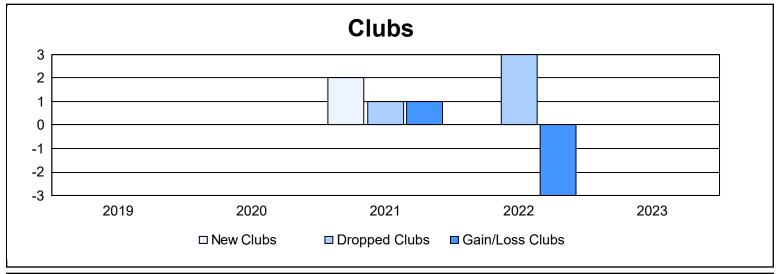
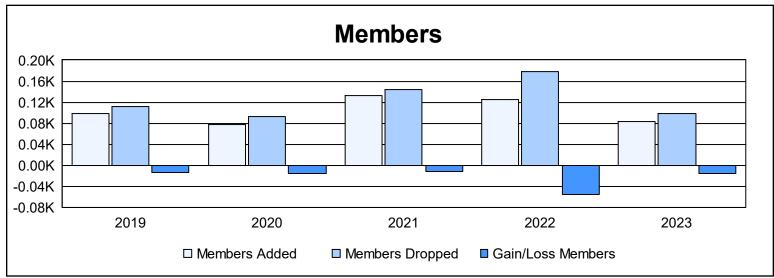
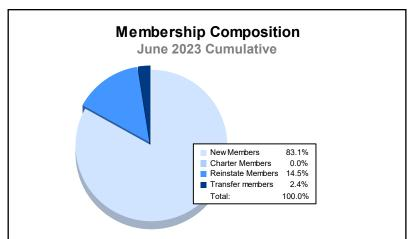
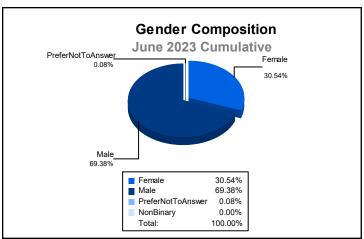
District 20 E1 As of June 2023 Cumulative

Year	New Clubs	Dropped Clubs	Gain/ Loss Clubs	New Members	Charter Members	Reinstate Members	Transfer Members	Total Member Added	Total Members Dropped	Gain/ Loss Members
2018-2019	0	0	0	84	0	9	5	98	111	-13
2019-2020	0	0	0	69	2	6	0	77	92	-15
2020-2021	2	1	1	76	49	8	0	133	144	-11
2021-2022	0	3	-3	94	3	10	17	124	179	-55
2022-2023	0	0	0	69	0	12	2	83	99	-16
Average	0	1	0	78	11	9	5	103	125	-22









MBR0065 Page 2 of 2 5/10/2024 0:27:18PM